



**Angus DW**  $1450 \text{ $\stackrel{$}{$\times$}} \times 520 \leftrightarrow ZX$  colour: Chrome Effect

Inline integrated thermostatic valve set, right, chrome Integrated pipe-masking set, chrome

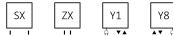






Design: Artes Design

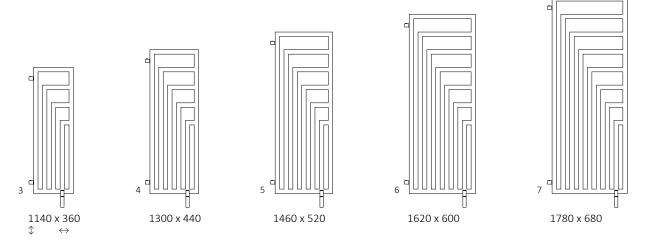
# Standard connection:



#### Electric radiators:



## Available sizes:



**Optional connection:** 

ΥP

ΥL

## Specification:

Working pressure: 800 kPa Maximum operating temperature: 95°C

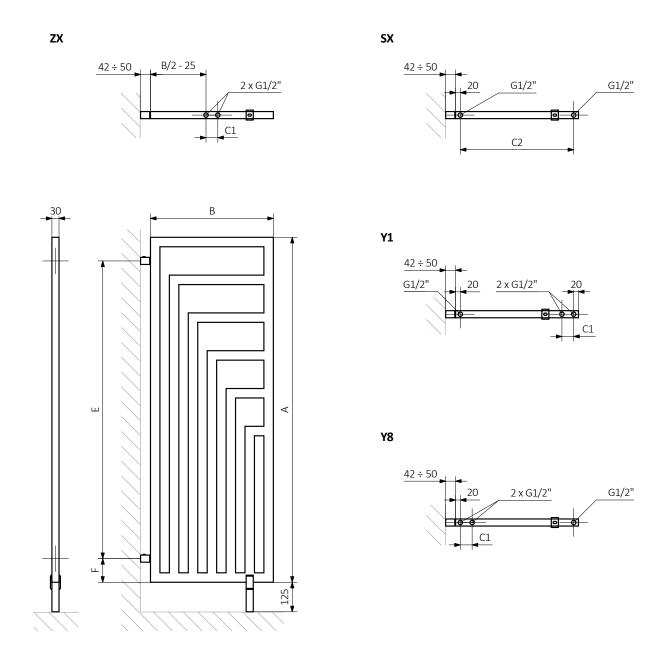
A ≎ [mm]	B↔ [mm]	C1 [mm]	C2 [mm]	75 <mark> 65 20°</mark> c [W]	55 <mark> 45 20°c</mark> [W]	(W)	E [mm]	F [mm]	[dm <sup>3</sup> ]	<b>(</b> kg]	Product code Configuration code p. 5
1140	360	50	320	421	224	400	940	100	5,18	11,50	WGANS114036
1300	440	50	400	557	293	600	1100	100	6,92	15,36	WGANS130044
1460	520	50	480	711	372	800	1260	100	8,88	19,71	WGANS146052
1620	600	50	560	905	472	1000	1420	100	11,07	24,57	WGANS162060
1780	680	50	640	1116	580	1200	1580	100	13,48	29,92	WGANS178068

TERMA | www.termaheat.com





## Technical drawing:



 $\begin{array}{lll} \mathsf{A}-\mathsf{Height} & \mathsf{B}-\mathsf{Width} & \mathsf{C1}\mathsf{-}\mathsf{C5}-\mathsf{Distance} \text{ between pipe centres } & \mathsf{D}-\mathsf{Horizontal} \text{ distance} \text{ between mounting bracket centres} \\ \mathsf{E}-\mathsf{Vertical} \text{ distance} \text{ between mounting brackets } & \mathsf{F}-\mathsf{Distance} \text{ between a mounting bracket} \text{ and the bottom of the radiator} \\ \end{array}$ 

#### Pipe:







In the table with technical data, the last column lists product codes. When placing an order, please remember to quote the product code followed by the configuration code as shown in the diagram below:

# The construction of a water and dual fuel radiator product and configuration code

#### WGANS114036

PRODUCT CODE (located in the table for the product) K916ZX

CONFIGURATION CODE (supplemented by hand)

#### Example Configuration



# Construction of electric heater configuration code:

## WLANS114036

PRODUCT CODE (located in the table for the product)

# K916E1DRYM

CONFIGURATION CODE (supplemented by hand)

#### Example Configuration



### Epoxy primer

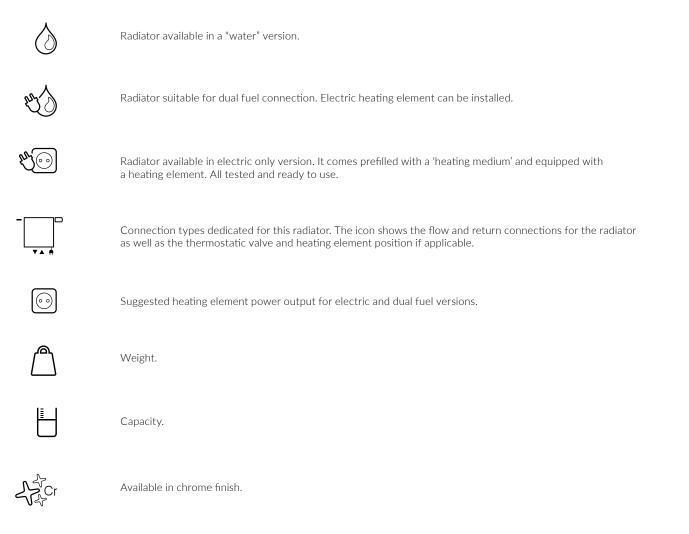
E – Code of epoxy primer is an extra processes.

WGANS114036 K916ZX E Extraprocesses or additions code





## Legend





No additional payment for a color.